Utah AMBER Alert Updates





Utah AMBER Plan

Administered through the Department of Public Safety, Utah Bureau of Criminal Identification



Utah Background

- ♦ Utah adopted the AMBER Alert plan April 2, 2002
- Originally known as Rachael Alert
- ♦ Utah was the 9th state to adopt a statewide plan
- ♦ First Rachael Alert June 5, 2002
- ♦ 59 AMBER Alerts

Utah AMBER Alert Entry

Reminders

- MANDATORY to call the UCJIS Help Desk at 801-503-5566 to let us know your agency may be or is sending an AMBER Alert
 - This number is for AMBER Alerts ONLY
 - Do not wait until you are sending the Alert to call DPSCIC
- The agency is responsible to enter, modify and cancel their AMBER Alerts through UCJIS

Reminders

- Only information that will assist the media and the public should be added to the Alert
- The AMBER Alert will stay active until it is cancelled
 No expiration
- For assistance call the UCJIS Help Desk at 801-965-4446

Law Enforcement Sensitive Information

- NO Law Enforcement sensitive information should be added to the AMBER Alert e.g. social security numbers, addresses, sexual orientation, driver's license numbers or criminal history
- A broadcast message should be utilized for that information

Criteria for AMBER Alert

- Law enforcement believes it is a child abduction?
- ♦ 17 years of age or younger?
- Imminent danger, serious bodily injury or death?
- Information to assist the public in the safe recovery of the victim or apprehension of the suspect?

Utah AMBER Alert Protocol

- Criteria is met
- Law enforcement authorization
- **♦ MANDATORY call to the UCJIS Help Desk at 801-503-5566**
- UAA transaction on UCJIS entered by agency or dispatch center
- AMBER Alert transmitted



- Person
- Vehicle Article
- @ Gun
- Messaging
 - **BLOCAL** ■ Alerts
 - UAA UAA Amber Alert
 - UAAM Amber Alert Modify
 - . ESAM Endangered Silver Advisory Modify

. UHS - UHS Utah Homeland Security Msg

- ESA Endangered Silver Advisory EMA - Endangered Missing Advisory
- EBA Blue Alert
- ⊕ Broadcast Messages **⊞** BCI Functions
- **⊞** Logs
- **⊞ MOTD**
- Other Configuration

Notice

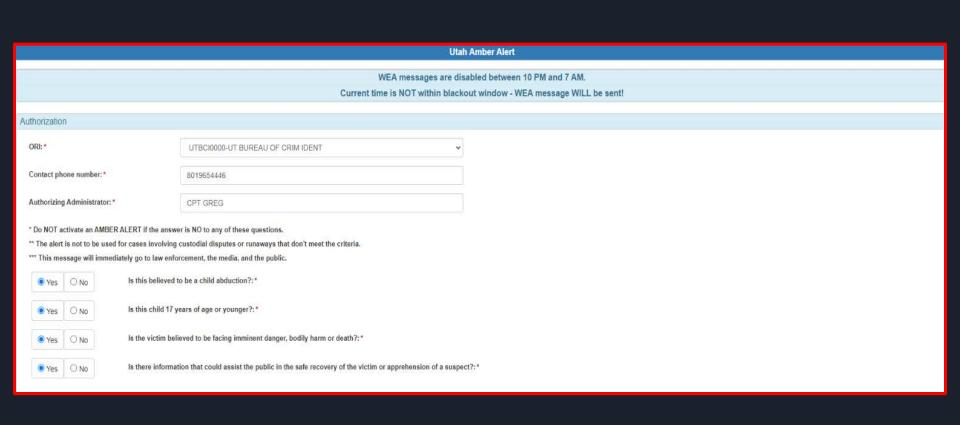
Agencies must contact BCI at 801-503-5566 prior to issuing a Utah AMBER Alert. WEA messages are disabled between 10 PM and 7 AM.

OK

Agency Information

- Agency phone number should be a number the media and public can contact
- Authorizing administrator will be the person responsible for authorizing the AMBER Alert

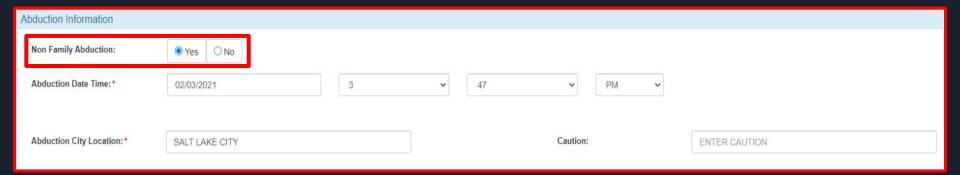
e.g. Lieutenant, Chief or Sheriff



Abduction Information

- Date and time should be the exact time of the abduction
 - AM/PM has been added and no military time can be entered now
- Abduction location should not be the exact location of the abduction
- NIC # is not mandatory, but the child should already be entered into NCIC
- Caution would pertain to the suspect

Abduction Information



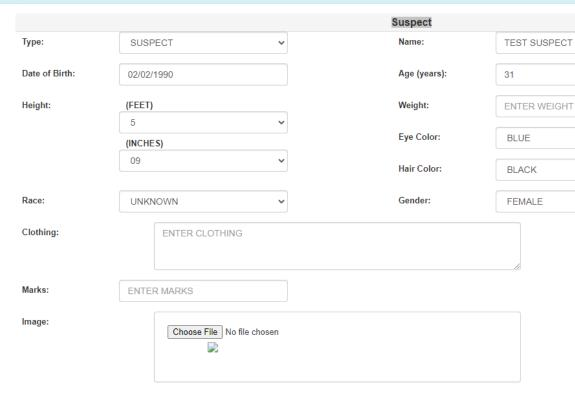
UAA Victim

- ♦ All descriptors are <u>NCIC</u> format
- DOB and/or age is required but not both
 - When DOB is not known but there is an approximate age then you would use AGE field
- ♦ Name format is first name last name e.g. Yogi Bear
- Special needs and clothing are free text
- Special needs would describe medications, disabilities or other life threatening issues for the victim

		Victim	
Name: *	TEST VICTIM	Date of Birth:	01/01/2021
Age (years):	ENTER AGE	Height: *	(FEET)
		-	1 ~
			(INCHES)
			02
Weight: *	015	Eye Color:*	BROWN
Hair Color: *	BLACK 🗸	Race: *	UNKNOWN ~
Candan of Victims			
Gender of Victim:*	FEMALE		
Clothing:	ENTER CLOTHING		
Medical Needs:	ENTER NEEDS		
medical Needs.	ENTER NEEDS		
			li di
Image:	Choose File No file chosen		
	No mis directi		

UAA Suspect or POI

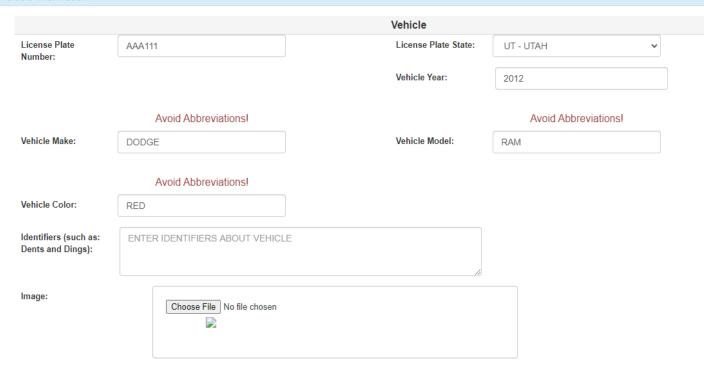
- Name does not have to be known (would include the victim fields)
- ♦ Descriptors are <u>NCIC</u> format
- Identifying marks may include all SMT's or additional features



Vehicle

- If a partial plate is all that is known you can add the PP
- If there is no additional descriptors available on the vehicle utilize the identifier field for dents, dings, cracked windshield etc.
- The vehicle information is the first piece of information that is shown on an AMBER Alert

Vehicle Information



UAA Remarks

- Required field
- Up to 500 characters for all pertinent information regarding the AMBER Alert
- Make sure to add the name of your agency
- ♦ Free text

UAA Remarks

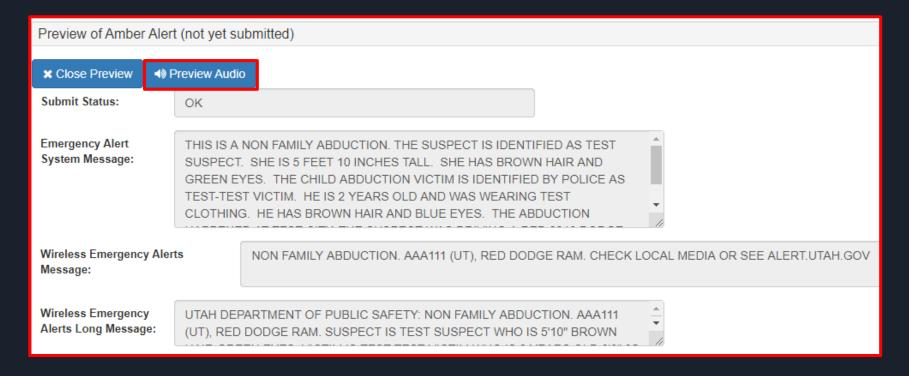
Remarks

Remarks:

500 CHARACTERS. COMMAS AND PERIODS CAN BE USED. MAKE SURE TO ADD YOUR AGENCY NAME HERE.

Preview Before Submitting

Q Submit i Preview





TESTTEST**TEST**

Utah AMBER Alert Issued

Non Family Abduction

DATE: TUE FEB 09, 2021 @ 02:25 PM MST

LOCATION: TEST CITY

CONTACT: UTAH DEPARTMENT OF PUP IC SI FETY AT 80109654446 OR SIMP

LY DIAL 9-1-1

DESC: 500 CHARACTERS, COM', AS AND PELJODS CAN BE USED, ADD YO

UR AGENCY NAME HEF

Vehicle #1



PLATE: AAA111 (UT)

COLOR: RED
YEAR: 2013
MAKE: DODGE
MODEL: RAM

Suspect #1



NAME: TEST SUSPECT

BIRTH: 02/04/1995

AGE: 26

SEX: FEMALE

RACE: UNKNOWN

HEIGHT:5'10"

HAIR: BROWN

EYES: GREEN

Victim #1



NAME: TEST-TEST VICTIM

TH: 01/01/2019

AGE:

SEX: MALE

RACE: UNKNOWN

HEIGHT: 3'3"

WEIGHT: 35 LBS
HAIR: BROWN

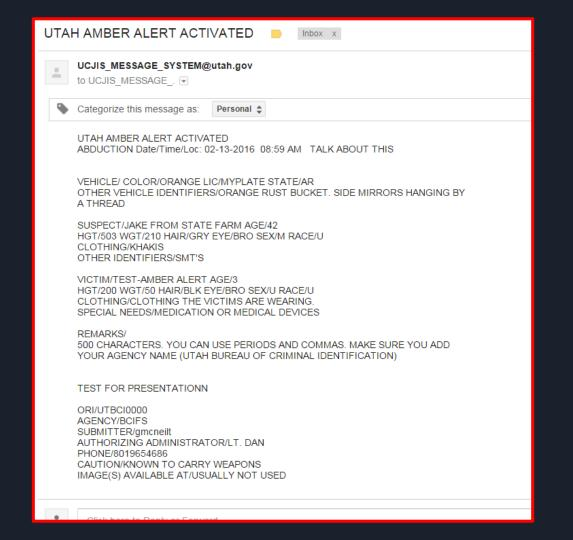
EYES: BLUE

CLOTHING: TEST CLOTHING

Submitted Response







Modify AMBER Alert

- ♦ UAAM
- ♦ Select your active AMBER Alert
- You will use this same process if you have to modify the Alert several times

UAAM

			Amber Alerts				
	Abduction Date	Victim	Location	Issued By	Issued Agency	Issued Date	Issued ORI
View IPAWS	01-27-2021 09:33	TEST-TEST	TEST	cburnst	DPSMIS	01-27-2021 09:34	UTBCI0000
View IPAWS	12-22-2020 10:24	TEST-TWEETY	FAKE CITY	cburnst	DPSMIS	12-22-2020 10:26	UTBCI0000
View IPAW5	12-22-2020 07:33	TEST-TWEETY	FAKE CITY	cburnst	DPSMIS	12-22-2020 10:20	UTBCI0000
View IPAWS	12-16-2020 12:32	TEST-VICTIM	FAKE PLACE	cburnst	DPSMIS	12-16-2020 12:35	UTBCI0000
View IPAWS	12-16-2020 11:57	TEST-TWEETY	FAKE LOCATION CITY	cburnst	DPSMIS	12-16-2020 12:02	UTBCI0000
View IPAWS	12-16-2020 09:20	TEST-GEORGE OF THE JUNGLE	TEST LOCATION	cburnst	DPSMIS	12-16-2020 09:54	UTBC10000
View IPAWS	12-14-2020 16:04	TEST-TEST	TEST	jrobison	DPSMIS	12-14-2020 16:06	UTBCI0024
View IPAWS	09-30-2020 07:05	TEST-TEST	TEST	cburnst	DPSMIS	09-30-2020 07:06	UTBC10000
View IPAWS	09-30-2020 05:39	TEST-TEST TEST VIC	TEST LOCATION	cburnst	SLCPD	09-30-2020 06:44	UT0180300
View IPAWS	09-29-2020 21:50	TEST-TEST TEST VIC	TEST LOCATION	cburnst	DPSMIS	09-29-2020 22:01	UTBCI0000
View IPAWS	09-02-2020 16:32	TEST-TEST	TEST	cburnst	BCICIC	09-02-2020 16:34	UTBCI0000
View IPAWS	04-19-2020 14:01	**TEST**	*TEST** SALT LAKE CITY	tgworkma	DPSMIS	06-29-2020 13:11	UTBC10024
View IPAWS	06-25-2020 15:31	TEST-VIC VICTIM	TEST	tgworkma	DPSMIS	06-26-2020 00:46	UTBCI0024
View IPAWS	06-25-2020 15:31	TEST-VIC VICTIM	TEST	tgworkma	DPSMIS	06-26-2020 00:34	UTBCi0024
View IPAWS	06-25-2020 15:31	TEST-VIC VICTIM	TEST	tgworkma	DPSMIS	06-26-2020 00:26	UTBCI0024

UCJIS Home UAAML X				
Results X TEST-TEST 395 X				
			tah Amber Alert vaisima on 02/03/2021 16:39:26	
		WEA message for the	is Amber Alert has NOT been sen	t!
Authorization				
Contact phone number: * Authorizing Administrator: *	9998887777 TEST ADMIN			
Abduction Information				
Non Family Abduction:	● Yes ○ No			
Abduction Date Time: *	01/27/2021 9	₹ 33	▼ AM ▼	
Abduction Location: *	TEST		Caution:	ENTER CAUTION

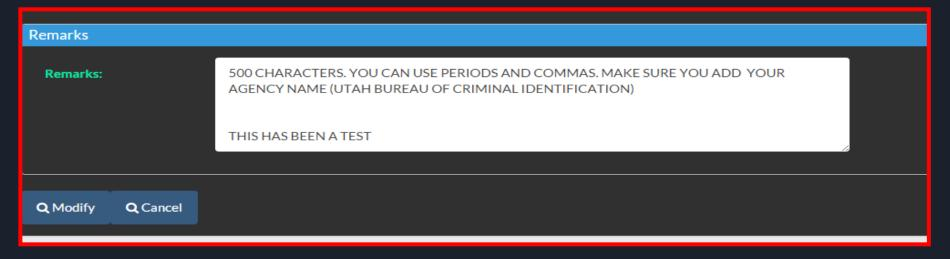
Modify vs Cancel

(suc	entifiers ch as: ents and egs): ENTER IDENTIFIERS ABOUT VEHICLE
Remarks	
Remarks:	STOLEN TACO STAND
Q Modify Q Cance	

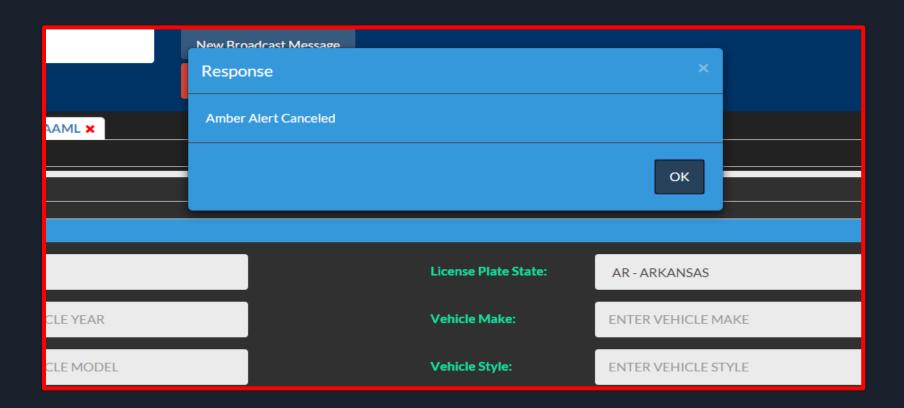
Cancel

- You will use the same procedure to cancel the AMBER Alert (UAAM)
- Use the remarks field to update the cancellation e.g. "The AMBER Alert for BCI is being cancelled. Child has been located safely. Thank you"
- When you click cancel, a notification will appear at the top of the screen asking you if you are sure you want to cancel the alert

Cancel



When you cancel a notice will appear asking you if you want to cancel the AMBER Alert



Cancel

- If you have difficulty cancelling your AMBER Alert (error message or UCJIS issue) you need to contact CIC immediately and ask them to force a cancellation
- Make sure you document the error you receive so there can be follow up by BCI

NCIC Entry

- The abducted child should be entered into NCIC
 - It is not mandatory before issuing the AMBER Alert
- CA (child abduction) should be added in the MNP field until the AMBER Alert is issued
 - Once issued it should be modified to AA
 - o The caveat will read: AMBER Alert issued for this child

AMBER ALERTISSUED FOR NIC/MXXXXXXXXX***AMBER ALERT***

110100193484 UTBC10000

***MESSAGE KEY QW SEARCHES WANTED PERSON FILE FELONY RECORDS REGARDLESS OF EXTRADITION AND MISDEMEANOR RECORDS INDICATING POSSIBLE EXTRADITION FROM THE INQUIRING AGENCY'S LOCATION. ALL STHER NOTE PERSONS FILES ARE SEARCHED WITHOUT LIMITATIONS.

AMBER ALERTISSUED FOR NIC/M580030731***AMBER ALERT***

MKE/MISSING PERSON EMBANGERED - CAUTION

MEDICATION REQUIRED

ORI/UTBCIOOOO NAM/TEST,IMA SEX/F RAC/U POB/UT DOB/19960211

HGT/402 WGT/098 EYE/BLU HAI/BLN

MNP/AA DLC/20090528 OCA/TEST123

NOA/N

DNA/N

ORI IS UT BU CRIM IDENT SALT LAKE 435 835-2345

NIC/M580030731 DTE/20090528 1238 EDT DLU/20090528 1238 EDT

END OF RECORD

NLETS Out of state requests

NLETS AA

- DPSCIC are the only one that can send an NLETS AMBER Alert
- If the Suspect or Person of Interest may travel out of state call DPSCIC at 801-965-4446 and request they issue an NLETS AMBER Alert to surrounding states or nationwide

AMBER Alert Updates & Reminders

AMBER Alert Reminders

- If your agency issues an AMBER Alert, you will be contacted by BCI for an AMBER Review
- AMBER Review
 - O Reviewing events that led up to issuance of the AMBER Alert
 - O Did it meet the criteria?
 - O Were there any issues?
 - O Any suggestions to make the process better?

AMBER Alert Reminders

- MANDATORY to call DPSCIC at 801-503-5566 to let us know your agency may be or is sending an AMBER Alert
- Law Enforcement Agency is responsible for the entry, modify, and cancel
- Only information that will assist the media and the public should be added to the Alert
- The AMBER Alert will stay active until it is cancelled
 No expiration

AMBER Alert Updates

- WEA is now automatic from 7AM-10 PM
- Blackout window 10 PM-7 AM
 - A WEA can still be requested during the blackout window.
 Notify the Help Desk that you would like a WEA issued and the On Call AMBER Alert Coordinator will contact you

WEA messages are disabled between 10 PM and 7 AM.

Current time is NOT within blackout window - WEA message WILL be sent!

AMBER Alert Updates



TESTTEST**TEST**

Utah AMBER Alert Issued

Non Family Abduction

AMBER Alert Updates

 Audio is now available and can be previewed before submitting



AMBER Alert Resources

Utah CART Team

 Utah CART Team is available at your disposal if your agency issues an AMBER Alert

They are available 24/7

Utah CART Team Contact Info

Alan White

Utah CART Coordinator

alanwhite@agutah.gov

801-657-1722

Sarah Lundquist

Assistant CART Coordinator

sarahlundquist@agutah.gov

385-315-4799

Questions?

Alex Martinez mmartinez@utah.gov 385-499-5500

Ofa Vaisima
ovaisima@utah.gov
385-499-1421